MONGOLIA COUNTRY DATA

EPIDEMIC ESTIMATES			
	2010	2015	2019
New HIV infections			
New HIV infections (all ages)	<100	<100	<100
	[<100- <100]	[<100- <100]	[<100-<100]
New HIV infections (0–14)			
	[–]	[]	[]
New HIV infections (women, 15+)	<100	<100	<100
	[<100– <100]	[<100-<100]	[<100- <100]
New HIV infections (men, 15+)	<100	<100	<100
	[<100– <100]	[<100-<100]	[<100- <100]
HIV incidence per 1000 population	0.02 [0.02–0.02]	0.02 [0.01–0.02]	0.01 [0.01–0.01]
AIDS-related deaths			
AIDS-related deaths (all ages)	<100	<100	<100
	[<100- <100]	[<100- <100]	[<100- <100]
AIDS-related deaths (0-14)			
	[–]	[]	[]
AIDS-related deaths (women, 15+)	<100	<100	<100
	[<100– <100]	[<100-<100]	[<100–<100]
AIDS-related deaths (men, 15+)	<100	<100	<100
	[<100- <100]	[<100- <100]	[<100- <100]
People living with HIV			
People living with HIV (all ages)	390	540	620
	[<500– <500]	[<500–610]	[560–700]
People living with HIV (0-14)			
	[–]	[]	[]
People living with HIV (women, 15+)	<100	<100	<200
	[<100– <100]	[<100- <200]	[<200– <200]
People living with HIV (men, 15+)	<500	<500	<500
	[<500– <500]	[<500–500]	[<500–560]
HIV prevalence (15–49)	<0.1 [<0.1–<0.1]	<0.1 [<0.1–<0.1]	<0.1 [<0.1–<0.1]

LAWS AND POLICIES	
Laws criminalizing the transmission of, non-disclosure of or exposure to HIV transmission	Yes
Criminalization of sex work among consenting adults	Any criminalization or punitive regulation of sex work
Criminalization of same-sex sexual acts	Laws penalizing same-sex sexual acts have been decriminalized or never existed
Drug use or possession for personal use is an offence	Compulsory detention for drug offences
Criminalization of transgender people	Neither criminalized nor prosecuted
Laws or policies restricting the entry, stay and residence of people living with HIV	No
Parental consent for adolescents to access HIV testing	Yes, for adolescents younger than 18 years
Spousal consent for married women to access sexual and reproductive health services	No
Mandatory HIV testing for marriage, work or	Yes

residence permits or for certain groups

Percentage of women and men aged 15-49	2014	2018
years who report discriminatory attitudes		
towards people living with HIV	70.7	(10
(2018 refers to women only)	72.7	64.2

Percentage of people living with HIV denied health services because of their HIV status in the last 12 months

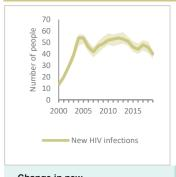
Percentage of people living with HIV who reported a health-care professional told others about their HIV status without their consent

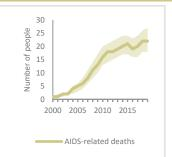
VIOLENCE

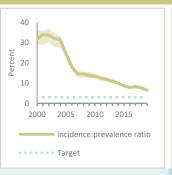
Proportion of ever-married or partnered	2017
women aged 15–49 years who experienced	
physical or sexual violence from a male	
intimate partner in the past 12 months	14.7

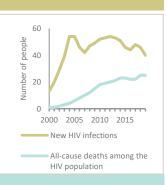
EXPENDITURES						
		Finar	ncing sources			
	Domestic private	Domestic public	International: PEPFAR	International: Global Fund	International: all others	Total
Last available report: 2019	US\$ 0	US\$ 922 160	US\$ 0	US\$ 977 931	US\$ 96 000	US\$ 1 996 091

EPIDEMIC TRANSITION METRICS









Change in new HIV infections = -23% since 2010

Change in AIDSrelated deaths since 2010

= 38%

Incidence: prevalence = 6.47 ratio

Incidence: mortality ratio*

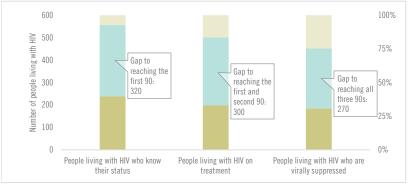
* The incidence:mortality ratio is not published if the country has not achieved antiretroviral therapy coverage of 81% or higher (the testing and treatment target for 2020).

KEY POPULATIONS						
	Sex workers	Men who have sex with men	People who inject drugs	Transgender people	Prisoners	
Estimated size of population						
HIV prevalence	0%	7.7%			0%	
HIV testing and status awareness	68.7%	80.8%				
Antiretroviral therapy coverage		90.6%				
Condom use	89.4%					
Coverage of HIV prevention programmes		26.1%				
Avoidance of health care because of stigma and discrimination	39.7%	47.1%				
Expenditures in US\$ (2019)	300 000	500 000				

HIV COMORBIDITIES

Estimated number of incident tuberculosis cases among people living with HIV (2018)	15 [2–39]
People living with HIV who started TB preventive therapy (2018)	0%
Women who tested positive for HIV among those screened for cervical cancer (programme data) (2019)	100%
People coinfected with HIV and hepatitis C virus starting hepatitis C treatment (2019)	33.3%

HIV TESTING AND TREATMENT CASCADE



All ages	39% [35–44%]	32% [29–36%] 198	30% [27–34%]
Children (0-14)	% [%]	% [%]	% [–%]
Women (15+)	39% [35–43%]	29% [26–33%] 34	29% [26–33%]
Men (15+)	39% [35–44%]	33% [29–37%] 164	30% [27–34%]

ПΙ	ГΚ	ΕV		IIC	/IN
Adults	aged	15+	vears	with	unsuppressed

viral load

<0.1%

1

No

No

Knowledge of HIV prevention among young people aged 15–24 years (2014)

_	Women	22.8%
_	Men	20.7%

Condom use at last sex with a non-marital, non-cohabiting partner among people aged 15–49 years

49 yea	ırs		
\^/	omon		

— Men

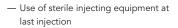
Women aged 15–49 years who have their demand for family planning satisfied by modern methods

Men aged 15–49 years who are circumcised	Not applicable

Voluntary medical male circumcisions performed according to national standards	Not applicable

People who received PrEP at least once during the reporting period (2019)

Harm reduction



Needles and syringes distributed per person who injects

Coverage of opioid substitution therapy

ELIMINATION OF MOTHER-TO-CHILD TRANSMISSION

	2010	2019
Percentage of pregnant women living with HIV accessing antiretroviral medicines	% [–%]	% [%]
Final vertical transmission rate including during breastfeeding	% [–%]	%
Early infant diagnosis	% [–%]	% [–%]