COUNTRY DATA

EPIDEMIC ESTIMATES			
	2010	2015	2019
New HIV infections			
New HIV infections (all ages)	5100	10 000	16 000
	[4200–5700]	[8400–12 000]	[13 000–18 000]
New HIV infections (0-14)	<100	<100	<200
	[<100- <100]	[<100-<100]	[<100–<200]
New HIV infections (women, 15+)	<500	610	990
	[<500- <500]	[<500–730]	[800–1200]
New HIV infections (men, 15+)	4700	9500	14 000
	[3900–5400]	[7800–11 000]	[12 000–17 000]
HIV incidence per 1000 population	0.05 [0.05–0.06]	0.1 [0.08–0.12]	0.14 [0.12–0.17]
AIDS-related deaths			
AIDS-related deaths (all ages)	<500	930	1600
	[<500–510]	[530–1300]	[1000–2400]
AIDS-related deaths (0-14)	<100	<100	<100
	[<100– <100]	[<100- <100]	[<100– <100]
AIDS-related deaths (women, 15+)	<100	<100	<200
	[<100– <100]	[<100- <100]	[<100– <200]
AIDS-related deaths (men, 15+)	<500	840	1400
	[<200– <500]	[<500–1200]	[900–2100]
People living with HIV			
People living with HIV (all ages)	17 000	50 000	97 000
	[14 000–19 000]	[42 000–59 000]	[81 000–110 000]
People living with HIV (0-14)	<100	<500	<500
	[<100- <200]	[<200–<500]	[<500–590]
People living with HIV (women, 15+)	1000	3000	5800
	[860–1200]	[2500–3500]	[4900–6800]
People living with HIV (men, 15+)	16 000	47 000	91 000
	[13 000–18 000]	[39 000–55 000]	[76 000–110 000]
HIV prevalence (15–49)	<0.1 [<0.1–<0.1]	<0.1 [<0.1–0.1]	0.2 [0.1–0.2]

LAWS AND POLICIES	
Laws criminalizing the transmission of, non- disclosure of or exposure to HIV transmission	Yes
Criminalization of sex work among consenting adults	Any criminalization or punitive regulation of sex work
Criminalization of same-sex sexual acts	Laws penalizing same-sex sexual acts have been decriminalized or never existed
Drug use or possession for personal use is an offence	
Criminalization of transgender people	Neither criminalized nor prosecuted
Laws or policies restricting the entry, stay and residence of people living with HIV	No
Parental consent for adolescents to access HIV testing	Yes, for adolescents younger than 18 years
Spousal consent for married women to access sexual and reproductive health services	No
Mandatory HIV testing for marriage, work or	No

residence permits or for certain groups

No

STIGMA AND DISC	RIMINATION
-----------------	------------

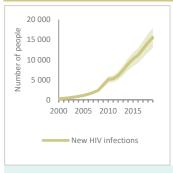
Percentage of women aged 15–49 years who report discriminatory attitudes towards people	2017
living with HIV	71.2
Percentage of people living with HIV denied	
health services because of their HIV status in	
the last 12 months	

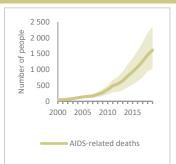
Percentage of people living with HIV who reported a health-care professional told others about their HIV status without their consent

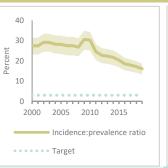
Proportion of ever-married or partnered women aged 15–49 years who experienced	2013	2017
physical or sexual violence from a male		
intimate partner in the past 12 months	7.1	5.5

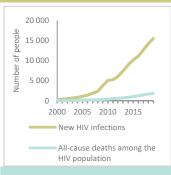
EXPENDITURES		Finar	ncing sources			
	Domestic private	Domestic public	International: PEPFAR	International: Global Fund	International: all others	Total
Last available report: 2013	US\$ 17 814	US\$ 4 522 803		US\$ 3 180 753	US\$ 2 018 819	US\$ 10 319 421

EPIDEMIC TRANSITION METRICS









Change in new **HIV** infections since 2010

Change in AIDSrelated deaths since 2010

338%

Incidence: 16.04 prevalence ratio

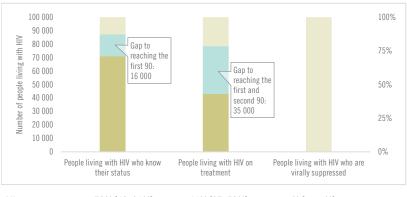
Incidence: mortality ratio*

* The incidence:mortality ratio is not published if the country has not achieved antiretroviral therapy coverage of 81% or higher (the testing and treatment target for 2020).

KEY POPULATIONS					
	Sex workers	Men who have sex with men	People who inject drugs	Transgender people	Prisoners
Estimated size of population	210 000	830 000		190 000	
HIV prevalence	0.6%	5.0%	29.0%	3.9%	
HIV testing and status awareness	36.3%	28.4%	26.9%**	36.3%	
Antiretroviral therapy coverage					
Condom use	85.3%	40.1%	14.5%	40.6%	
Coverage of HIV prevention programmes	71.8%	14.6%	51.8%	37.6%	
Avoidance of health care because of stigma and discrimination					
Expenditures in US\$					

^{**} Programme data—not representative; includes people with negative results.

HIV TESTING AND TREATMENT CASCADE



All ages	73% [62–86%]	44% [37–52%] 43 020	% [%]
Children (0-14)	30% [24–37%]	25% [20–31%] 122	% [–%]
Women (15+)	73% [61–85%]	23% [19–27%] 1 339	% [–%]
Men (15+)	74% [62–86%]	46% [39–54%] 41 559	% [%]

	2010	2019
Percentage of pregnant women living with HIV accessing antiretroviral medicines	14% [12–18%]	25% [20–31%]
Final vertical transmission rate including during breastfeeding	41% [38–45%]	32% [29–34%]
Early infant diagnosis	8.2% [6.5–10.0%]	7.2% [5.8–9.1%]

HIV COMORBIDITIES

Estimated number of incident tuberculosis cases among people living with HIV (2018)	10 000 [4100 –19 000]
People living with HIV who started TB preventive therapy (2018)	51.9%
Cervical cancer screening of women living with HIV	
People coinfected with HIV and hepatitis C virus starting hepatitis C treatment	

HIV PREVENTION

Adults aged 15+ years with unsuppressed viral load	
Knowledge of HIV prevention among young people aged 15–24 years (2017)	
— Women	20.2%
— Men	
Condom use at last sex with a non-marital, non-cohabiting partner among people aged 15–49 years (2017)	
— Women	10.3%
— Men	
Women aged 15–49 years who have their demand for family planning satisfied by modern methods (2017)	56.1%
Men aged 15–49 years who are circumcised	Not applicable
Voluntary medical male circumcisions performed according to national standards	Not applicable

during the reporting period Harm reduction

Use of sterile injecting equipment at last injection (2015)	63.6%
 Needles and syringes distributed per person who injects 	

No

— Coverage of opioid substitution therapy

Naloxone available (2019)

People who received PrEP at least once

— Safe injection rooms available (2019) No