2017

BANGLADESH

COUNTRY SNAPSHOT

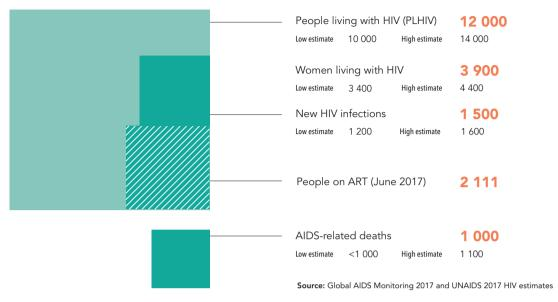




SNAPSHOT 2017

Bangladesh



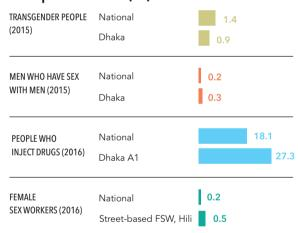


New HIV infections trend

7% increase 1 500 - 7% increase 500 - 2010 2016

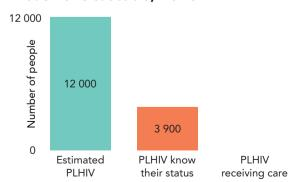
Source: UNAIDS 2017 HIV estimates

HIV prevalence (%)



Source: Serological surveys and Global AIDS Monitoring 2017

Treatment cascade, 2016



 * Number of people on ART who received a viral load test in the past year and have VL of <1000 copies/ml

1 800 People on ART

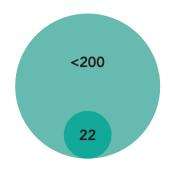
Tested for viral load

Suppressed viral load*

Source: Global AIDS Monitoring 2017 and UNAIDS 2017 HIV estimates

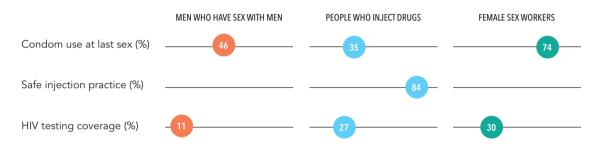
Prevention of mother-to-child transmission (PMTCT), 2016

- Estimated number of pregnant women living with HIV
- Pregnant women who received ARVs for PMTCT



Source: Global AIDS Monitoring 2017 and UNAIDS 2017 HIV estimates

Behaviour and response

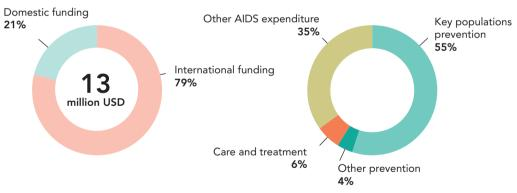


Source: Global AIDS Response Progress Reporting 2016

AIDS financing, 2015

AIDS spending by financing source

AIDS spending by service category



Source: Global AIDS Response Progress Reporting

Stigma Index

Percent of PLHIV respondents who avoided going to a local clinic when needed because of HIV status



Punitive laws

Criminalization of same-sex sexual activities

YES

Compulsory detention centres for people who use drugs



on Criminalization who of sex work



Criminalization of HIV transmission or exposure



HIV-related restrictions on entry, stay and residence

