COUNTRY SNAPSHOT 2016



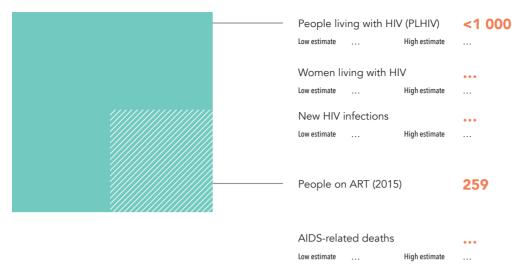




SNAPSHOT 2016

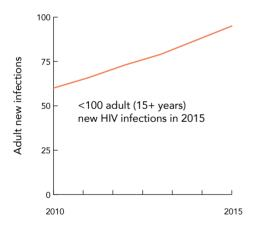
Fij





Source: Global AIDS Response Progress Reporting 2016

New HIV infections trend



Source: UNAIDS 2016 HIV estimates

HIV prevalence (%)

TRANSGENDER PEOPLE	National	•••	
	City	•••	
MEN WHO HAVE SEX WITH MEN (2012)	National City		0.5
PEOPLE WHO INJECT DRUGS	National City		
FEMALE SEX WORKERS (2012)	National City	0.0	

Source: Serological surveys and Global AIDS Response Progress Reporting

Behaviour and response

MEN WHO HAVE SEX WITH MEN

Condom use at last sex (%)

Safe injection practice (%)

HIV testing coverage (%)

PEOPLE WHO INJECT DRUGS FEMALE SEX WORKERS

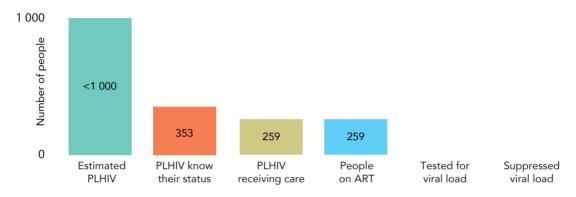
90

Prevention of mother-to-child transmission (PMTCT), 2015



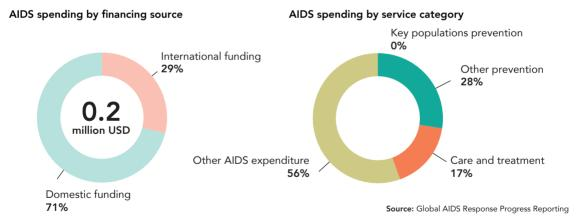
Source: Global AIDS Response Progress Reporting 2016

Treatment cascade, 2015



Source: Global AIDS Response Progress Reporting 2016 and UNAIDS 2016 estimates

AIDS financing, 2014



Stigma Index

Percent of PLHIV respondents who avoided going to a local clinic when needed because of HIV status

n/a

Punitive laws

Criminalization of same-sex sexual activities

NO

Compulsory detention centres for people who use drugs

У

Criminalization of of sex work Criminalization of HIV transmission of exposure

HIV transmission or exposure

HIV-related restrictions on entry, stay and residence



