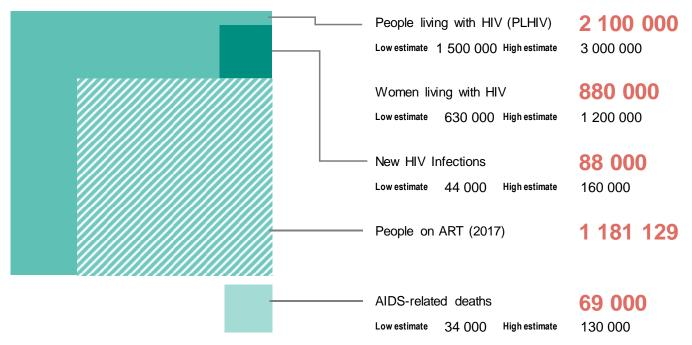
# 2018

# INDIA COUNTRY SNAPSHOT



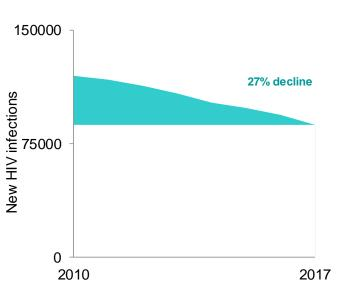


#### **INDIA**



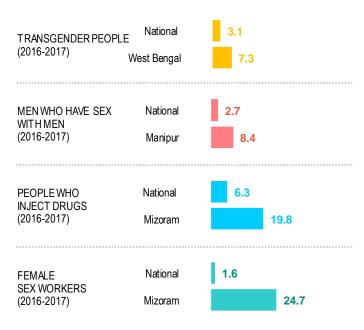
Source: Global AIDS Monitoring 2018 and UNAIDS 2018 Estimates

#### **New HIV infections trend**



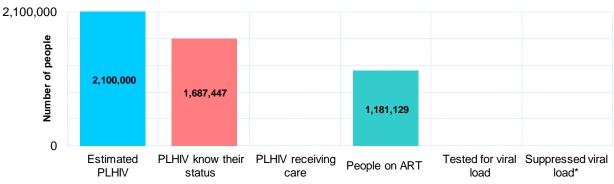
#### Source: UNA IDS 2018 HIV Estimates

## **HIV** prevalence (%)



Source: Serological surveys and Global AIDS Monitoring 2018

## Treatment cascade, 2017

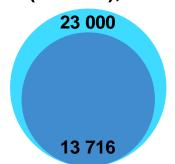


<sup>\*</sup> Number of people on ART who received a viral load test in the past year and have viral load of <1000 copies/ml

## Prevention of mother-to-child transmission (PMTCT), 2017

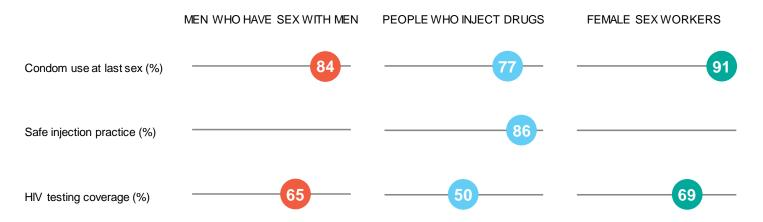
Estimated pregnant women living with HIV

Pregnant women living with HIV who received ARVs for PMTCT



Source: Global AIDS Monitoring 2018 and UNAIDS 2018 Estimates

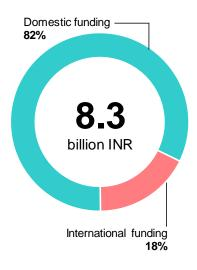
## Behaviour and response



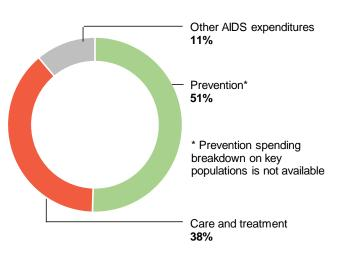
Source: Global AIDS Response Progress Reporting and Global AIDS Monitoring 2018

## **AIDS financing, 2015-2016**

#### AIDS spending by financing source



#### AIDS spending by service category



Source: Global AIDS Response Progress Reporting 2016

## Stigma index

Percent of PLHIV respondents who avoided going to a local clinic when needed because of HIV status



#### **Punitive laws**

Criminalization of same-sex sexual activities



Compulsory detention centres for people who use drugs



Criminalization

of sex work

Criminalization of HIV transmission or exposure



HIV-related restrictions on entry, stay and residence



