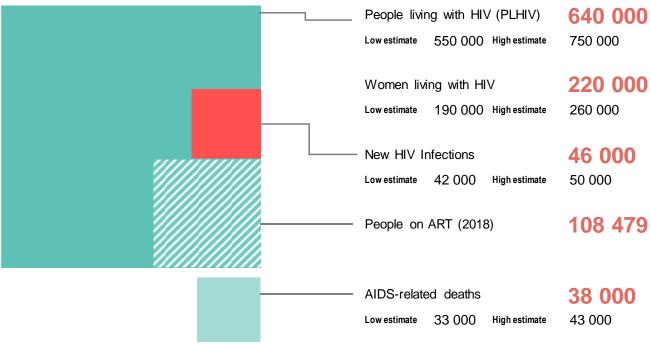
## **INDONESIA**

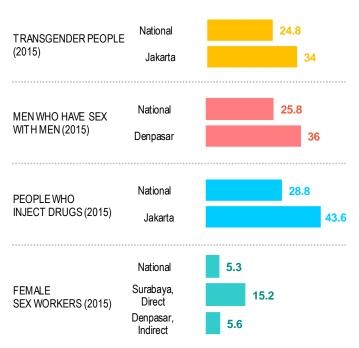


Source: Global AIDS Monitoring 2019 and UNAIDS 2019 HIV Estimates

#### **New HIV infections trend**

# 70000 Section 27% decline 27% decline 2018

## HIV prevalence (%)



Source: UNAIDS 2019 HIV Estimates

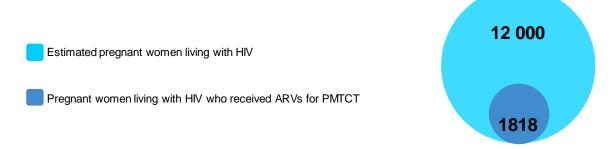
#### $\textbf{Source:} Serological \, surveys \, and \, Global \, A \, IDS \, \, Response \, Progress \, Reporting$

## Treatment cascade, 2018



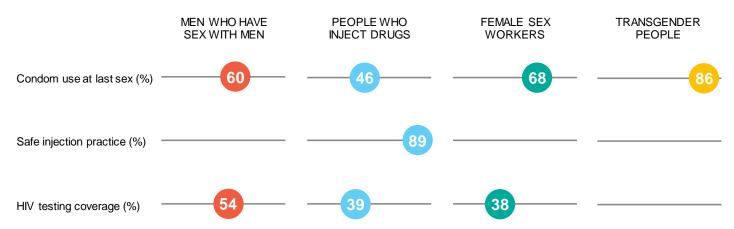
 $<sup>^{\</sup>ast}$  Number of people on ART w ho received a viral load test in the past year and have viral load of <1000 copies/ml

## Prevention of mother-to-child transmission (PMTCT), 2018



Source: Global AIDS Monitoring 2019 and UNAIDS 2019 Estimates

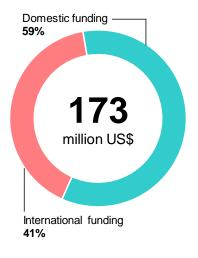
## Behaviour and response



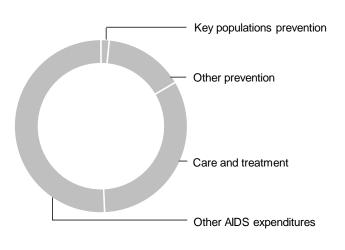
Source: Global AIDS Response Progress Reporting and Global AIDS Monitoring

# AIDS financing, 2016

## AIDS spending by financing source



#### AIDS spending by service category



Source: Global AIDS Response Progress Reporting

# Stigma index

Percent of PLHIV respondents who avoided going to a local clinic when needed because of HIV status

n/a

#### **Punitive laws**

Criminalization of same-sex sexual activities

Compulsory detention centres for people who use drugs

Criminalization of sex work

Criminalization of HIV transmission or exposure

HIV-related restrictions on entry, stay and residence

NO, BUT EXCEPTIONS APPLY



NO, BUT EXCEPTIONS APPLY



NO