2017

LAO PDR COUNTRY SNAPSHOT

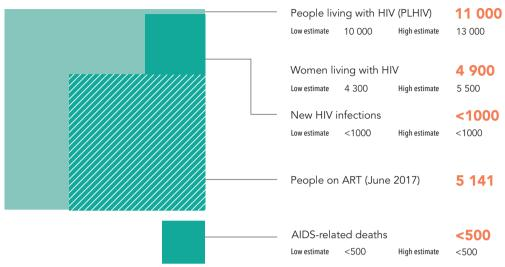




SNAPSHOT 2017

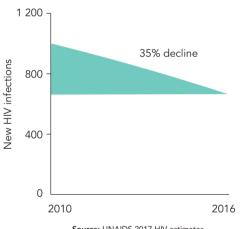






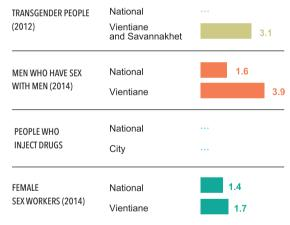
Source: Global AIDS Monitoring 2017 and UNAIDS 2017 HIV estimates

New HIV infections trend



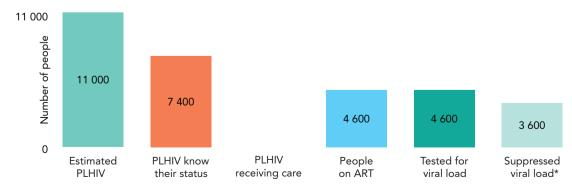
Source: UNAIDS 2017 HIV estimates

HIV prevalence (%)



Sources: Serological surveys and Global AIDS Response Progress Reporting

Treatment cascade, 2016



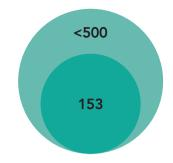
^{*} Number of people on ART who received a viral load test in the past year and have VL of <1000 copies/ml

Source: Global AIDS Monitoring 2017 and UNAIDS 2017 HIV estimates

Prevention of mother-to-child transmission (PMTCT), 2016

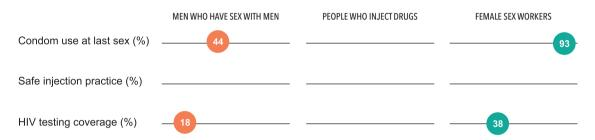
Estimated number of pregnant women living with HIV

Pregnant women who received ARVs for PMTCT



Source: Global AIDS Monitoring 2017 and UNAIDS 2017 HIV estimates

Behaviour and response

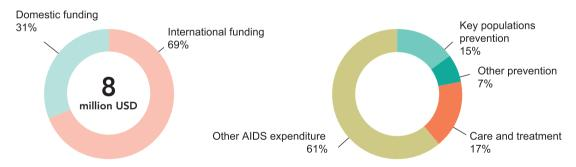


Source: Global AIDS Response Progress Reporting

AIDS financing, 2015

AIDS spending by financing source

AIDS spending by service category



Source: Global AIDS Response Progress Reporting

Stigma Index, 2012

Percent of PLHIV respondents who avoided going to a local clinic when needed because of HIV status

36%

Punitive laws

Criminalization of same-sex sexual activities



Compulsory detention centres for people who use drugs



Criminalization of sex work



Criminalization of HIV transmission or exposure



HIV-related restrictions on entry, stay and residence

