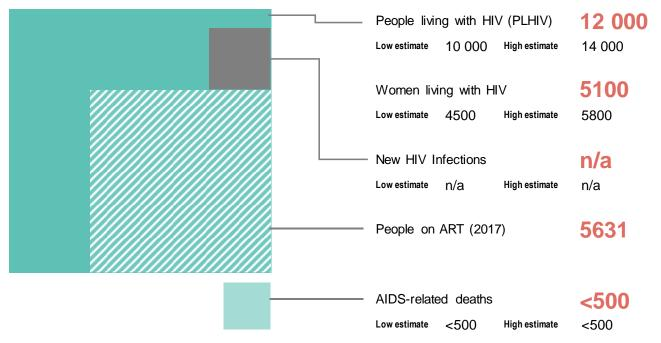
2018

LAO PDR COUNTRY SNAPSHOT





LAO PDR



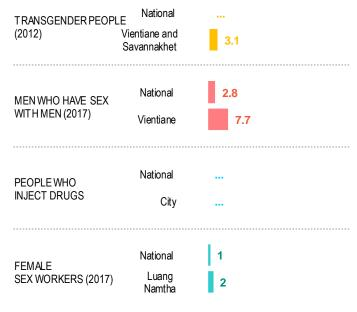
Source: Global AIDS Monitoring 2018 and UNAIDS 2018 Estimates

New HIV infections trend

TREND DATA NOT AVAILABLE TREND DATA NOT AVAILABLE 0 2010 2017

Source: UNAIDS 2018 HIV Estimates

HIV prevalence (%)



Source: Serological surveys and Global AIDS Monitoring 2018

Treatment cascade, 2017




^{*} Number of people on ART who received a viral load test in the past year and have viral load of <1000 copies/ml

Prevention of mother-to-child transmission (PMTCT), 2017

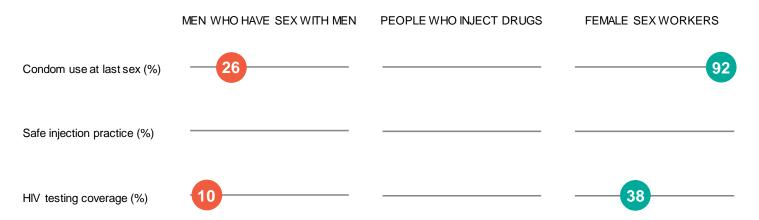
Estimated pregnant women living with HIV

Pregnant women living with HIV who received ARVs for PMTCT



Source: Global AIDS Monitoring 2018 and UNAIDS 2018 Estimates

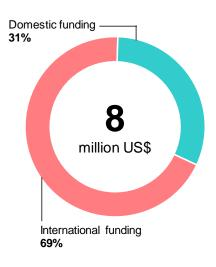
Behaviour and response



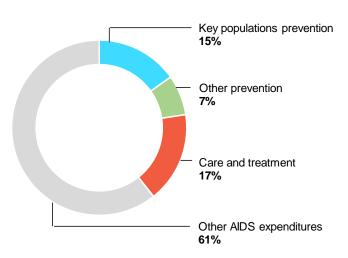
Source: Global AIDS Response Progress Reporting and Global AIDS Monitoring 2018

AIDS financing, 2015

AIDS spending by financing source



AIDS spending by service category



Source: Global AIDS Response Progress Reporting

Stigma index, 2012

Percent of PLHIV respondents who avoided going to a local clinic when needed because of HIV status

36%

Punitive laws

Criminalization of same-sex sexual activities

YE

Compulsory detention centres for people who use drugs

of sex work

Criminalization

Criminalization of HIV transmission or exposure

YES

HIV-related restrictions on entry, stay and residence



