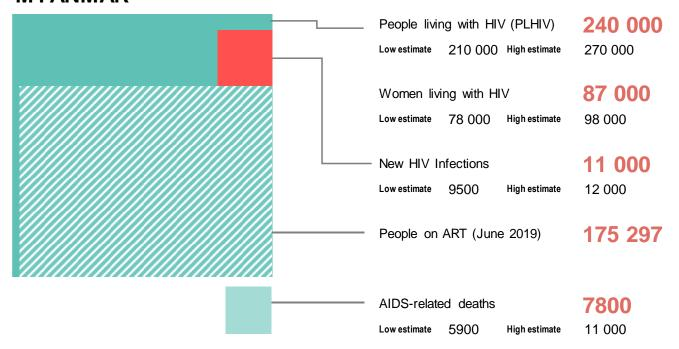
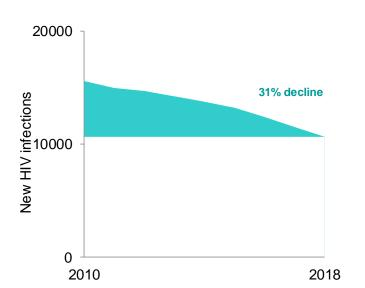
MYANMAR



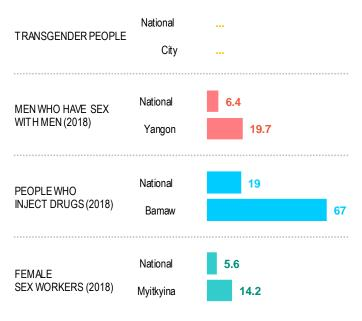
Source: Global AIDS Monitoring 2019 and UNAIDS 2019 Estimates

New HIV infections trend



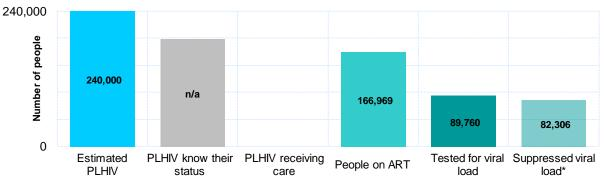
Source: UNA IDS 2019 HIV Estimates

HIV prevalence (%)



Source: Serological surveys and Global AIDS Monitoring 2019

Treatment cascade, 2018



 $^{^{\}ast}$ Number of people on ART w ho received a viral load test in the past year and have viral load of <1000 copies/ml

Prevention of mother-to-child transmission (PMTCT), 2018

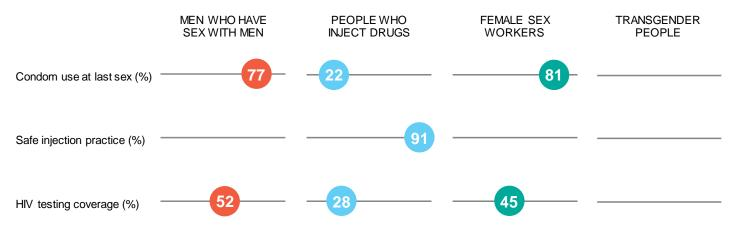
Estimated pregnant women living with HIV

Pregnant women living with HIV who received ARVs for PMTCT

4400

Source: Global AIDS Monitoring 2019 and UNAIDS 2019 Estimates

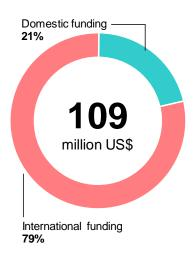
Behaviour and response



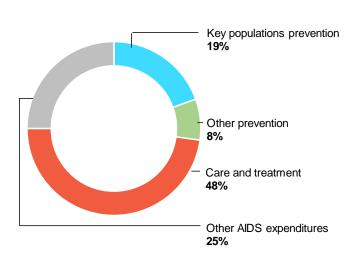
Source: Global AIDS Monitoring Reporting

AIDS financing, 2017

AIDS spending by financing source



AIDS spending by service category



Source: National AIDS Programme, Myanmar (2019). National AIDS Spending Assessment (NASA)(2016-2017)

Stigma index

Percent of PLHIV respondents who avoided going to a local clinic when needed because of HIV status



Punitive laws

Criminalization of same-sex sexual activities



Compulsory detention centres for people who use drugs

Criminalization of sex work

Criminalization of HIV transmission or exposure



HIV-related restrictions on entry, stay and residence



