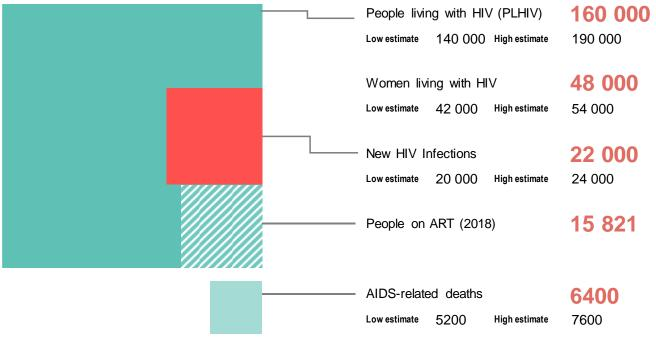
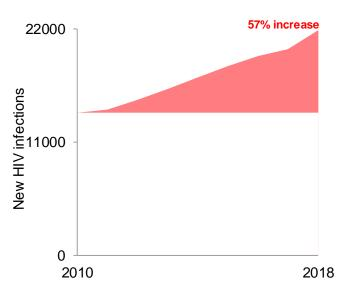
### **PAKISTAN**



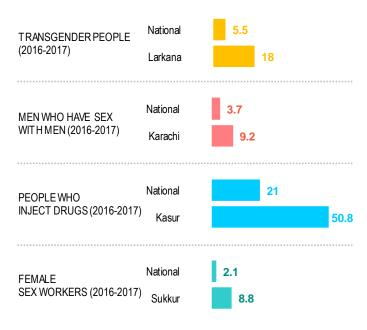
Source: Global AIDS Monitoring 2019 and UNAIDS 2019 Estimates

### **New HIV infections trend**



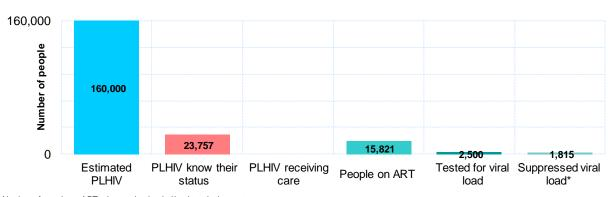
#### Source: UNAIDS 2019 HIV Estimates

# HIV prevalence (%)



Source: Serological surveys and Global AIDS Monitoring 2017

# Treatment cascade, 2018

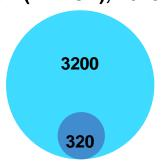


 $<sup>^{\</sup>star}$  Number of people on ART w ho received a viral load test in the past year and have viral load of <1000 copies/ml

# Prevention of mother-to-child transmission (PMTCT), 2018

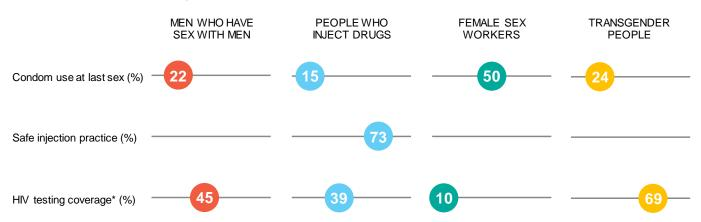
Estimated pregnant women living with HIV

Pregnant women living with HIV who received ARVs for PMTCT



Source: Global AIDS Monitoring 2019 and UNAIDS 2019 Estimates

### Behaviour and response

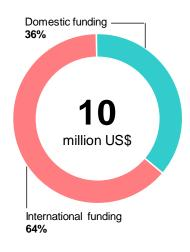


<sup>\*</sup> Programme data for MSM, FSW and TG

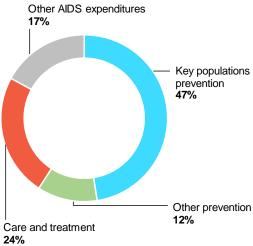
Source: Global AIDS Response Progress Reporting and Global AIDS Monitoring Reporting

# AIDS financing, 2013

### AIDS spending by financing source



#### AIDS spending by service category



Source: Global AIDS Response Progress Reporting

# Stigma index

Percent of PLHIV respondents who avoided going to a local clinic when needed because of HIV status



#### **Punitive laws**

Criminalization of same-sex sexual activities



Compulsory detention centres for people who use drugs



Criminalization of sex work

NO SPECIFIC INFORMATION AVAILABLE

exposure

Criminalization of

HIV transmission or

HIV-related restrictions on entry, stay and residence

