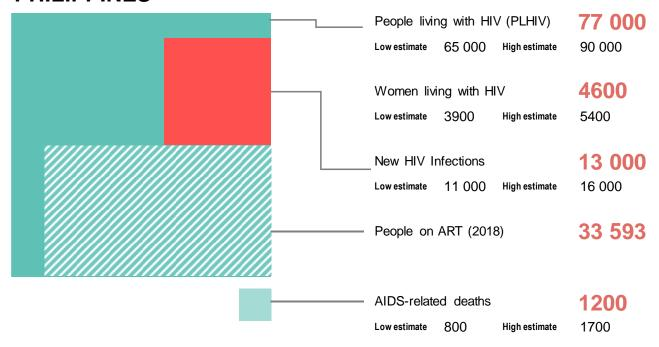
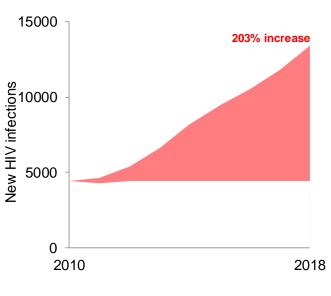
PHILIPPINES



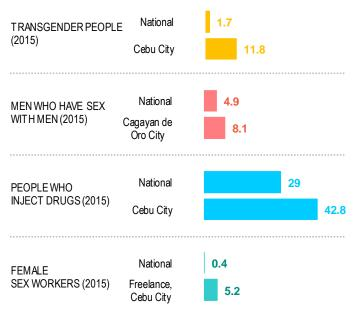
Source: Global AIDS Monitoring 2019 and UNAIDS 2019 HIV Estimates

New HIV infections trend



Source: UNAIDS 2019 HIV Estimates

HIV prevalence (%)



Source: Serological surveys and Global AIDS Monitoring 2017

Treatment cascade, 2018

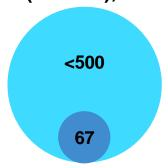


 $^{^{\}ast}$ Number of people on ART w ho received a viral load test in the past year and have viral load of <1000 copies/ml

Prevention of mother-to-child transmission (PMTCT), 2018

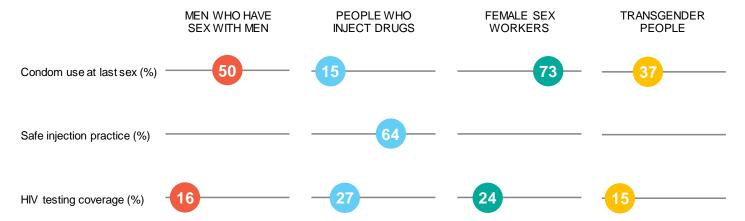
Estimated pregnant women living with HIV

Pregnant women living with HIV who received ARVs for PMTCT



Source: Global AIDS Monitoring 2019 and UNAIDS 2019 Estimates

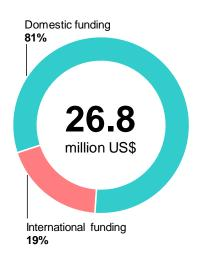
Behaviour and response



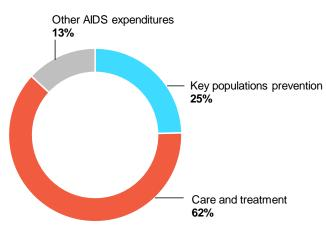
Source: Global AIDS Response Progress Reporting and Global AIDS Monitoring Reporting

AIDS financing, 2017

AIDS spending by financing source



AIDS spending by service category



Source: NASA 2017

Stigma index

Percent of PLHIV respondents who avoided going to a local clinic when needed because of HIV status

n/a

Punitive laws

Criminalization of same-sex sexual activities

NO

Compulsory detention centres for people who use drugs

Criminalization of sex work

Criminalization of HIV transmission or exposure

HIV-related restrictions on entry, stay and residence







