# 2017

## PAPUA NEW GUINEA COUNTRY SNAPSHOT

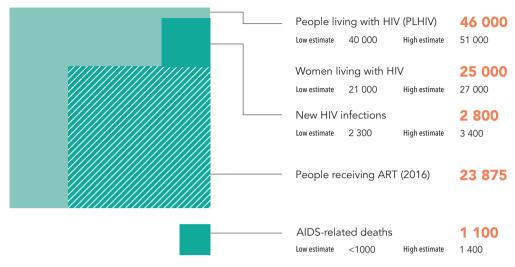




#### **SNAPSHOT 2017**

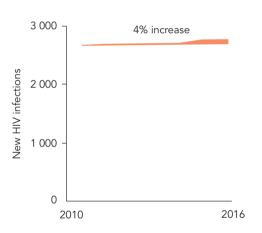
### Papua New Guinea





Source: Global AIDS Monitoring 2017 and UNAIDS 2017 HIV estimates

#### New HIV infections trend



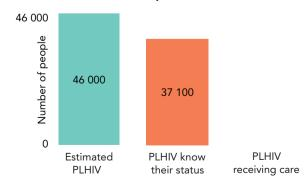
Source: UNAIDS 2017 HIV estimates

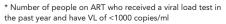
#### HIV prevalence (%)

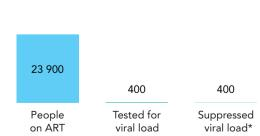
TRANSGENDER PEOPLE	National	
	Port Moresby	
MEN WHO HAVE SEX WITH MEN (2016)	National	 
	Port Moresby	8.5
PEOPLE WHO INJECT DRUGS	National	
	City	
SEX WORKERS (2016)	National	 
	Port Moresby	14.9

Source: Serological surveys and Global AIDS Monitoring 2017

#### Treatment cascade, 2016





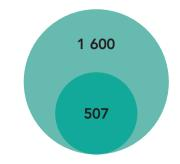


 $\textbf{Source:} \ \, \textbf{Global AIDS Monitoring 2017 and UNAIDS 2017 HIV estimates}$ 

#### Prevention of mother-to-child transmission (PMTCT), 2016


Estimated number of pregnant women living with HIV

Pregnant women who received ARVs for PMTCT



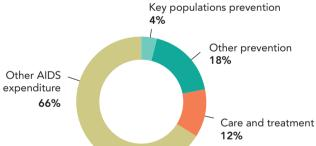
Source: Global AIDS Monitoring 2017 and UNAIDS 2017 HIV estimates

#### Behaviour and response

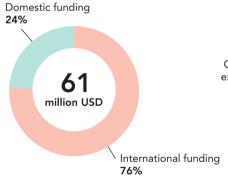


### AIDS financing, 2011-2012

#### AIDS spending by financing source



AIDS spending by service category



Source: Global AIDS Response Progress Reporting

#### Stigma Index, 2012

Percent of PLHIV respondents who avoided going to a local clinic when needed because of HIV status

41%

#### **Punitive laws**

Criminalization of same-sex sexual activities

Compulsory detention centre for people who use drugs



Criminalization of sex work



Criminalization HIV transmission or exposure



HIV-related restrictions on entry, stay and residence

