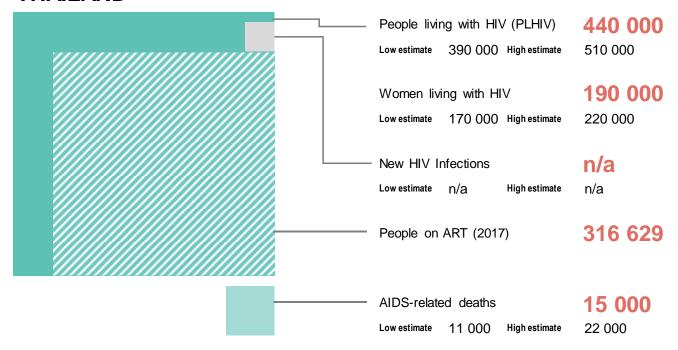
### 2018

## THAILAND COUNTRY SNAPSHOT





#### **THAILAND**



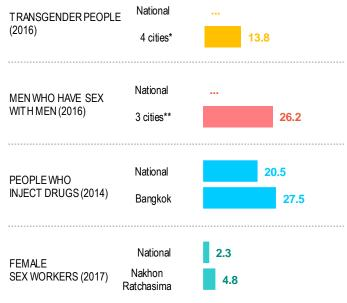
Source: Global AIDS Monitoring 2018 and UNAIDS 2018 Estimates

#### **New HIV infections trend**

# 15000 TREND DATA NOT AVAILABLE 0 2010 2017

#### Source: UNA IDS 2018 HIV Estimates

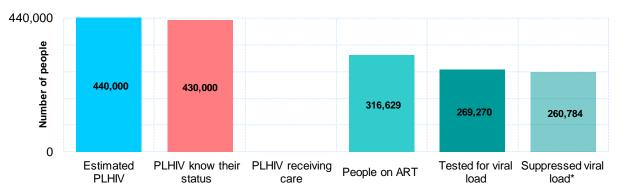
#### HIV prevalence (%)



\*Bangkok, Chiang Mai, Chonburi, and Phuket; \*\*Bangkok, Chiang Mai, and Phuket

Source: Serological surveys and Global AIDS Monitoring 2018

#### Treatment cascade, 2017

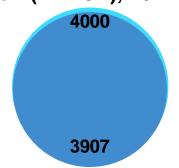


 $<sup>^{\</sup>star}$  Number of people on ART who received a viral load test in the past year and have viral load of <1000 copies/ml

#### Prevention of mother-to-child transmission (PMTCT), 2017

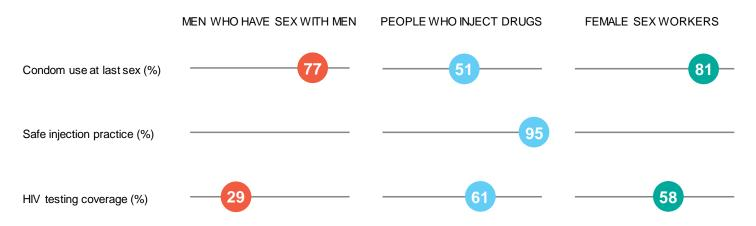
Estimated pregnant women living with HIV

Pregnant women living with HIV who received ARVs for PMTCT



Source: Global AIDS Monitoring 2018 and UNAIDS 2018 Estimates

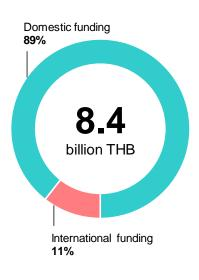
#### Behaviour and response



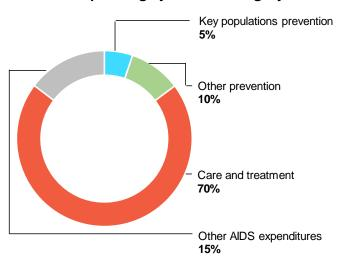
Source: Global AIDS Response Progress Reporting and Global AIDS Monitoring 2018

#### AIDS financing, 2017

#### AIDS spending by financing source



#### AIDS spending by service category



Source: NASA 2018 submitted for Global AIDS Monitoring 2018

#### Stigma index

Percent of PLHIV respondents who avoided going to a local clinic when needed because of HIV status



#### **Punitive laws**

Criminalization of same-sex sexual activities

YES

Compulsory detention centres for people who use drugs

Criminalization of sex work

YES

Criminalization of HIV transmission or exposure

NO INFORMATION AVAILABLE

HIV-related restrictions on entry, stay and residence

