Global AIDS Monitoring – 2018 Producing the narrative report in the online tool



The purpose of this document is.....

...to guide users in producing a narrative report in the online tool using graphics of the reported data.

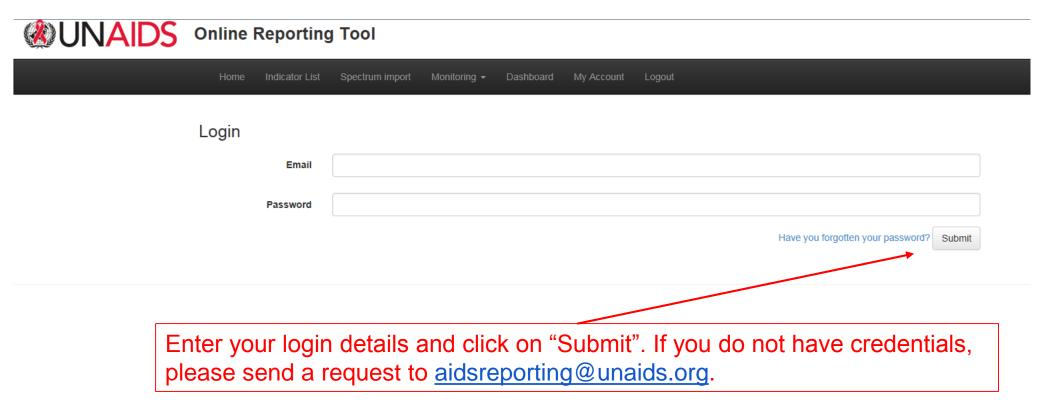


Global AIDS Monitoring 2018 – www.aidsreportingtool.unaids.org





Global AIDS Monitoring 2018 - Producing the narrative report in the online tool

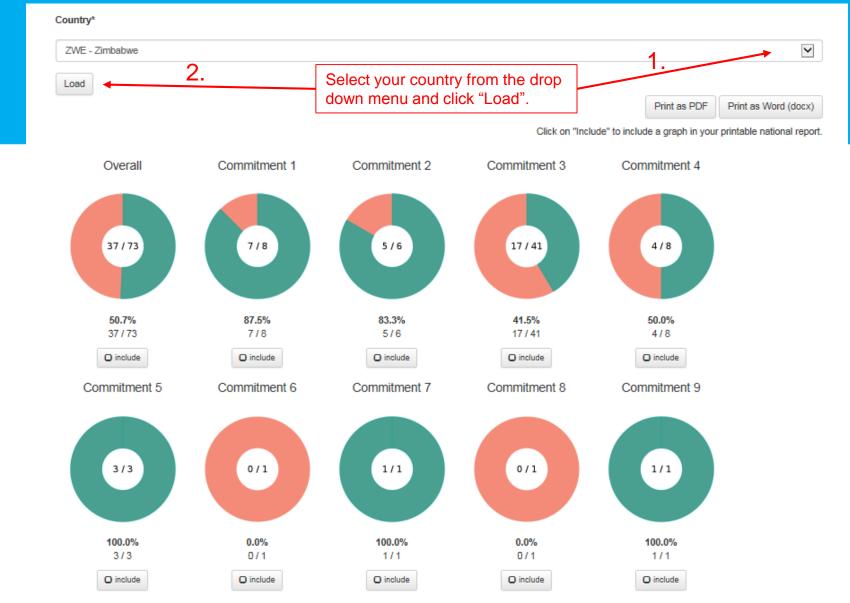




Global AIDS Monitoring 2018 - Producing the narrative report in the online tool

Select "Dashboard".
Online Reporting Tool
Home Indicator List Spectrum import Monitoring - Dashboard My Account Logout
AFG - Afghanistan
Indicator list - Afghanistan
Reporting year:
2011 2012 2013 2014-sem1 2015-sem1 2015 2016-sem1 2016 2017-sem1
Filter by:
All Cascade indicators Saved Not edited Under revision Revised Revised with Comments Change Requested
Print all to PDF
 Ensure that 30 million people living with HIV have access to treatment through meeting the 90–90–90 targets by 2020 People living with HIV on antiretroviral therapy

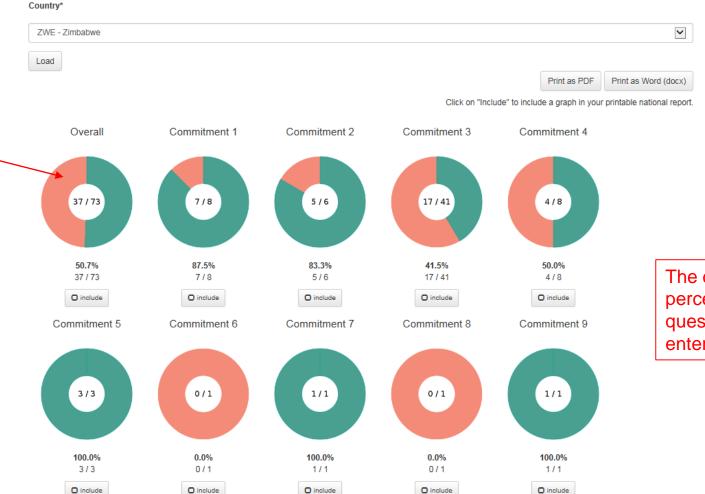






Click on one of the doughnut graphs. You will be forwarded to a page with figures of entered data and a sample of policy questions related to this commitment. If you click on the doughnut figure under "Overall", you will find figures of the data entered on the three Vision targets.

> Zero new HIV infections. Zero discrimination. Zero AIDS-related deaths.



The doughnut graphs display the percentage of indicators (+ policy questions) for which data were entered.

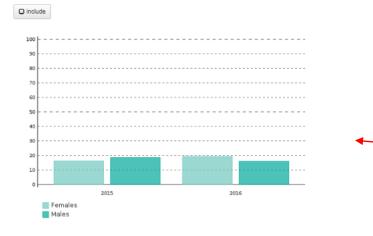


Overall: Fast-track targets

ncl	u	de	2																																																																
1			-	-		-	-		-	-		_	-		_			-			-			-		-			-		-		-	-	 -		-	-		-	-		-		-		-	-		-	-	-	-		-	-		-	-		-		-	-			
9	-	-	-	-	-	-	-	-	-	-	-	-	-													-		-	-	-	-					-	-	-	-	-	-											 		 -		-	-	-	-	-	-			-			
.8	-		-	-	-	-	-	-	-	-	-	-	-													-	-	-	-	-	-	-				-	-		-	-	-	-										 		 -	-		-	-									
.7	-			-	-	-	-	-	-	-	-	-	-																																													-									
.6	-	-	-	-	-	-	-	-	-	-	-	-	-	-	-	-				ľ		1		1	1	1			١	Ē	-	-		1			ŀ	-	;			Ì	•	ł		2	-		١					 -	-	-	-	-	-	-			-	-			
.5	-		-			-	-		-	-		-	-		-		-	-	J		-	1	1	l					Į		-		-	1				-	C		l		-	ļ	•	(1	_	-	-	-	-	-	-		-	-		-		-	-			
.4	-		-	-	-	-	-	-	-	-	-	-	-															-	-	-	-					-	-						-									 						-					-				
3	-		-	-	-	-	-	-	-	-	-	-	-													-		-	-	-	-						-			-												 		 -				-									
2	-		-	-	-	-	-	-	-	-	-	-	-															-	-	-	-					-	-	-		-														-			-						-				
.1	-		-	-	-	-	-	-	-	-	-	-	-															-	-	-	-							-																		-											
0	-																																																												-			_			

4.1 Discriminatory attitudes towards people living with HIV, Zimbabwe (2015-2016)

Percentage of respondents (aged 15–49 years) who respond "No" to question "Would you buy fresh vegetables from a shopkeeper or vendor if you knew that this person had HIV?"



Zero new HIV infections. Zero discrimination. Zero AIDS-related deaths.

On this page you will find figures of the data you entered into the online tool. To produce a narrative report,

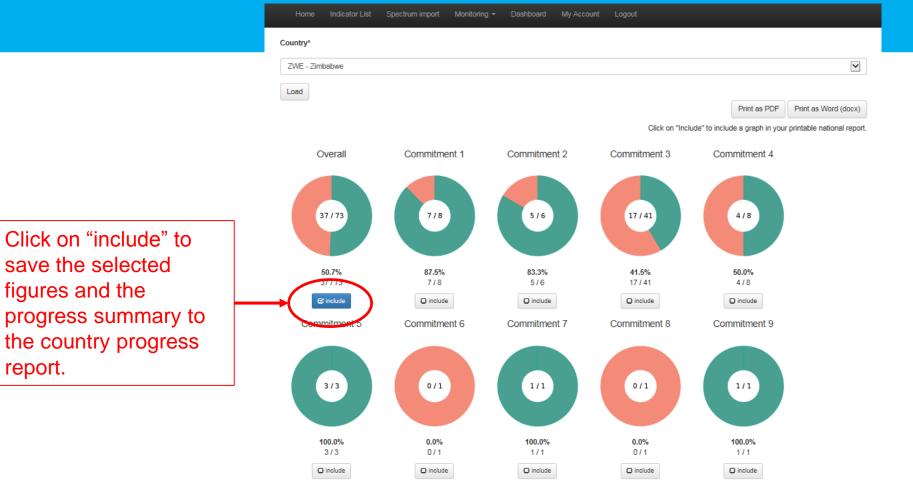
- 1. you can select specific figures for inclusion by clicking "include". This figure then will automatically be saved to the narrative report.
- 2. enter a progress summary of the data entered. By clicking "Save", this summary will be saved to the narrative report.

UNAIDS

Cick on "Include" to include a graph Overall: Fast-track targets 3.1 HIV incidence, Zimbabwe (2015-2016) Cinclude 1	
3.1 AIDS mortality, Zimbabwe (2015-2016) Progress summary Directer A A ADDS mortality, Zimbabwe (2015-2016) Directer A A ADDS mortality, Zimbabwe (2015-2016) A A ADDS mortality, Zimbabwe (2015-2016) Directer A A ADDS m	in your printable national repo
Dinclude 2016 GAM report was complied and the coutry itargets 2016 GAM report was complied and the coutry itargets 2016 GAM report was complied and the coutry itargets 2010 GAM report was complied and the c	
1	
0.9 2000 0.8 2000 0.7 2000 0.8 2000 0.9 1000 0.4 1000 0.4 1000 0.4 1000 0.4 1000 0.4 1000 0.4 1000 0.4 1000 0.4 1000 0.4 1000 0.4 1000 0.4 1000 0.4 1000 0.4 1000 0.4 1000 0.1 400	s on track to achieve the ten
1400	
0.8 24000 0.7 22000 0.6 2000 0.5 1600 0.5 1600 14000 1600 12000 1600 0.4 12000 0.3 1000 0.4 12000 0.5 1000 0.4 12000 0.5 1000 0.4 12000 0.5 1000 0.4 12000 0.5 1000 0.1 400	
No data No data No data 1800 1800 1000 1200 100	
0.6 1800 0.7 1600 0.4 1400 0.3 1000 0.4 1000 0.5 600 0.1 400	
1400	
0.4	
0.3	
0.2 6000 0.1 4000	
4000	
Number of people newly infected with HIV in the reporting period per 1000 uninfected	
Save	
1 Discriminatory attitudes towards people living with HIV, Zimbabwe (2015-2016)	
ercentage of respondents (aged 15-49 years) who respond "No" to question "Would you buy	
esh vegen bles from a shopkeeper or vendor if you knew that this porson had HIV?"	
Figures that were selected have a blue, ticked "include" box.	

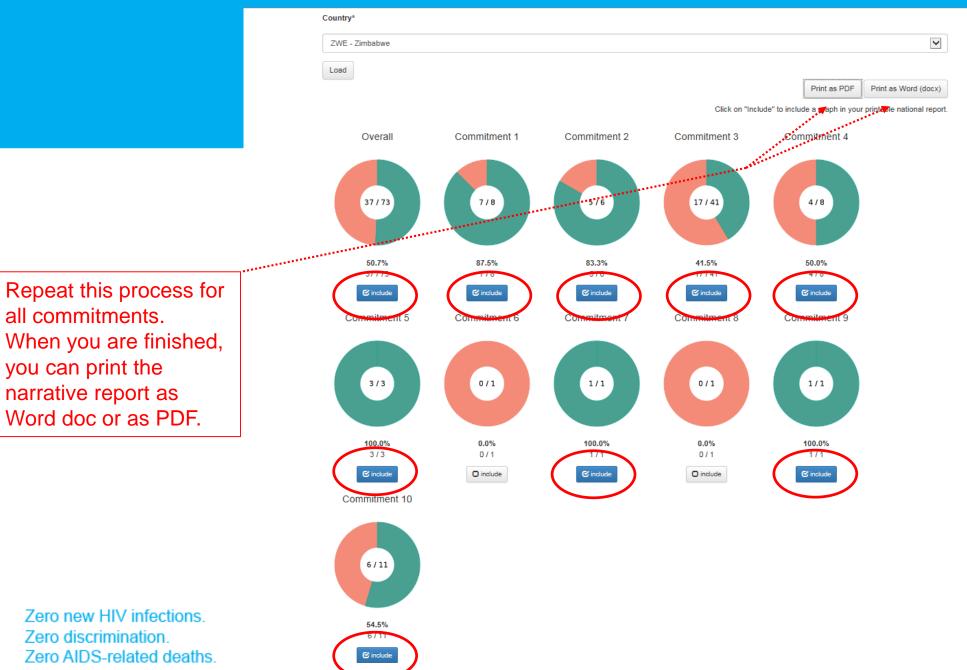






Commitment 10








Global AIDS Monitoring 2018 – Country progress report as PDF

Country progress report - Zimbabwe

Global AIDS Monitoring 2017





Overall

In the report you will find the progress summary entered and the figures you selected under the respective commitments.

> Zero new HIV infections. Zero discrimination. Zero AIDS-related deaths.

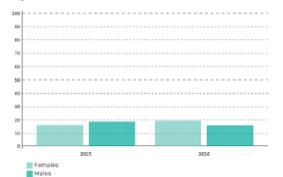
Fast-track targets

Progress summary

2016 GAM report was complied and the coutry is on track to achieve the ten targets

4.1 Discriminatory attitudes towards people living with HIV, Zimbabwe (2015-2016)

Percentage of respondents (aged 15-49 years) who respond "No" to question "Would you buy fresh vegetables from a shopkeeper or vendor if you knew that this person had HIV?"





Summary

- Four steps to producing the narrative report:
 - 1. Log in the online reporting tool <u>www.aidsreportingtool.unaids.org</u> with your credentials
 - 2. Select a country under the "Dashboard" tab
 - 3. Select the figures you wish to include, write a progress summary for each commitment and save it to the narrative report
 - 4. Print the report as pdf or Word.
- You may use the narrative report for national consultations and to share with your partners.
- You may edit and reproduce the narrative report through the online tool based on your national consultations.
- Narrative reports will be shared on the UNAIDS website.





For further clarifications, please send an email to

aidsreporting@unaids.org

